Kindergarten Sight Word Sentences Vol. 2

By Erica @ Confessions of a Homeschooler

Copyright © 2012 Erica Made Designs, LLC. www.confessionsofahomeschooler.com

Erica Made Designs, LLC Terms of Use

All downloads on <u>www.confessionsofahomeschooler.com</u> and its contents are copyright of Erica Made Designs, LLC © 2012. All rights reserved.

Personal Use Only:

My downloads are provided to you for your own personal use. Accordingly, you agree that you will not copy, reproduce, alter, modify, create derivative works, or publicly display any content from my downloads, except for your own personal, non-commercial use. You may post pictures of your family using my downloads on your personal blog provided that Confessions of a Homeschooler is properly attributed in the post.

No Redistribution. You may not reproduce, repackage, or redistribute the contents of COAH downloads, in whole or in part, for any reason.

No Commercial Use. My downloads may not be used for commercial purposes. For example, you may not do any of the following: use the downloads to sell a product or service; use the download to increase traffic to your Web site for commercial reasons, such as advertising sales.

Any use of the downloads that infringes upon the intellectual property rights of Confessions of a Homeschooler or that is for commercial purposes will be investigated, and the owner shall have the right to take appropriate civil and criminal legal action.

Modifications of Terms.

I shall have the right to modify the terms of this Agreement at any time, which modification shall be effective immediately and shall replace all prior Agreements.

You are more than welcome to:


- Save the files on your computer and print off copies for yourself {or classroom} whenever you would like.
- Link directly to my site {or blog}, www.confessionsofahomeschooler.com, to share my files with others.
- Write blog posts showing images of your students using my files as long as proper credit to Confessions of a Homeschooler is given.

YOU MAY NOT:

- Host any of my files on your own or other sites.
- Alter or sell any of my files.
- Sell files to make a profit: All files are for personal use only. You may NOT use my items for sale or profit. ~ i.e. print them off, laminate them and sell them to others.
- Transmit or store any resources on any other website or other form of electronic retrieval system.
- All downloads are copyright protected. Not to be distributed, transferred, or shared in any form.

Clipart: Clipart used by permission from www.clipart.com

If you have any questions please feel free to email me directly at <u>erica@confessionsofahomeschooler.com.</u> I will do my best to respond promptly.




l love kinds of cars.

Write your sight word on the blank lines to complete the sentence:

I love ____ kinds of cars.

Write a sentence using your new sight word and read it out loud.

Copyright © 2012 Erica Made Designs, LLC - www.confessionsofahomeschooler.com





Name:
I am eating a cookie.
Trace the word and read the word out loud.
Write the word and read the word out loud.
Cut out the letters at the bottom of the page and paste them in the right squares to complete the sentence: I eating a cookie. Write your sight word on the blank lines to complete the sentence: I eating a cookie. Write a sentence using your new sight word and read it out loud.
Copyright © 2012 Erica Made Designs, LLC - www.confessionsofahomeschooler.com

Name:	
Trace the word and read the word out loud.	Are you going to read all of those?
Write the word and read the word out loud.	
Cut out the letters at the bottom of the page and paste them in the right squares to complete the squa	
Write your sight word on the blank lines to complete the sentence:	
$__$ you going to read all o	f those?
Write a sentence using your new sight word and read it out loud.	
Copyright © 2012 Erica Made Designs, LLC - www.confessionsofahomeschooler.com	<u></u>
Cut out letters -> 🚿 🔽 🔽	

Name:			We saw a fish c	It the zoo.
-	Q	+		
Trace the word and r	ead the word out loud.		A's	
Write the word and re	ead the word out loud.			

We saw a fish the zoo.


Write your sight word on the blank lines to complete the sentence:

Write a sentence using your new sight word and read it out loud.

Copyright © 2012 Erica Made Designs, LLC - www.confessionsofahomeschooler.com

Name:
Who ate my donut?
ate mon
Trace the word and read the word out loud.
Write the word and read the word out loud.
Cut out the letters at the bottom of the page and paste them in the right squares to complete the sentence: Who $Mout?$
Write your sight word on the blank lines to complete the sentence:
Who my donut?
Write a sentence using your new sight word and read it out loud.
Copyright © 2012 Erica Made Designs, LLC - www.confessionsofahomeschooler.com

Cut out letters -> 🖗 🖸 🕂 🔿



Write the word and read the word out loud.

Cut out the letters at the bottom of the page and paste them in the right squares to complete the sentence:

Can that Super Dog?

Write your sight word on the blank lines to complete the sentence:

Can that Super Dog?

Write a sentence using your new sight word and read it out loud.


Copyright © 2012 Erica Made Designs, LLC - www.confessionsofahomeschooler.com



My that is a **black** cat!



Trace the word and read the word out loud.



Write the word and read the word out loud.

Cut out the letters at the bottom of the page and paste them in the right squares to complete the sentence:

|--|

Write your sight word on the blank lines to complete the sentence:

My that	is a			cat!
---------	------	--	--	------

Write a sentence using your new sight word and read it out loud.

Copyright © 2012 Erica Made Designs, LLC - www.confessionsofahomeschooler.com


Cut out letters ->







Name:
brown dog.
Write the word and read the word out loud.
Cut out the letters at the bottom of the page and paste them in the right squares to complete the sentence: I have a dog. Write your sight word on the blank lines to complete the sentence:
l have a dog.
Write a sentence using your new sight word and read it out loud.
Copyright © 2012 Erica Made Designs, LLC - www.confessionsofahomeschooler.com
Cut out letters -> \approx O O \leq 7 D



Write the word and read the word out loud.

Cut out the letters at the bottom of the page and paste them in the right squares to complete the sentence:




Write your sight word on the blank lines to complete the sentence:

_ __ l like cats too. l like dogs,

Write a sentence using your new sight word and read it out loud.

Copyright © 2012 Erica Made Designs, LLC - www.confessionsofahomeschooler.com

Name:			
-		- Sue came	e home today.
Trace the word and re	ad the word out loud.	E The second	A Carrier Carrier Carrier
			-
Write the word and rea	ad the word out loud.		
Cut out the letters at the	he bottom of the page and paste them in	the right squares to co	mplete the sentence:
Sue	hom	e toda _y	/.
Write your sight word	on the blank lines to complete the sente	nce:	
Sue	ho	ome too	day.
Write a sentence using	your new sight word and read it out lou	d.	
	Copyright © 2012 Erica Made Designs, LLC - www.co	nfessionsofahomeschooler.com	
Cut o	ut letters -> 😹 <u> </u>	ВФ	



Write the word and read the word out loud.

Cut out the letters at the bottom of the page and paste them in the right squares to complete the sentence:

		vou see that croc (
1	 i	•

Write your sight word on the blank lines to complete the sentence:

you see that croc?

Write a sentence using your new sight word and read it out loud.

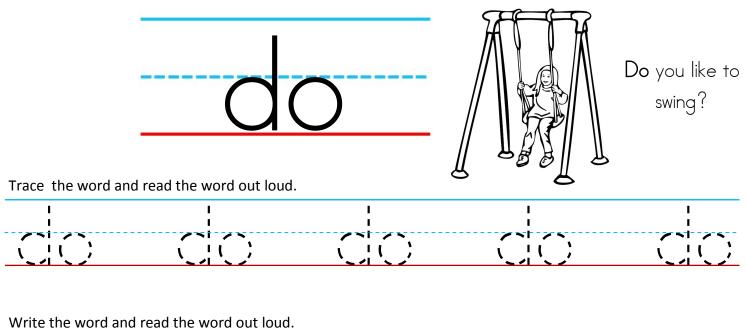
Copyright © 2012 Erica Made Designs, LLC - www.confessionsofahomeschooler.com

Cut out letters ->





Name: ___



Cut out the letters at the bottom of the page and paste them in the right squares to complete the sentence:

you like to swing?

Write your sight word on the blank lines to complete the sentence:

you like to swing?

Write a sentence using your new sight word and read it out loud.

Copyright © 2012 Erica Made Designs, LLC - www.confessionsofahomeschooler.com





Name:	Can you eat that burger?	
Trace the word and read the word out loud.		
Write the word and read the word out loud.		
Cut out the letters at the bottom of the page and paste the Can you	that burg	
Can you sight word on the blank lines to complete the s	_ that bu	rger?

Copyright © 2012 Erica Made Designs, LLC - www.confessionsofahomeschooler.com

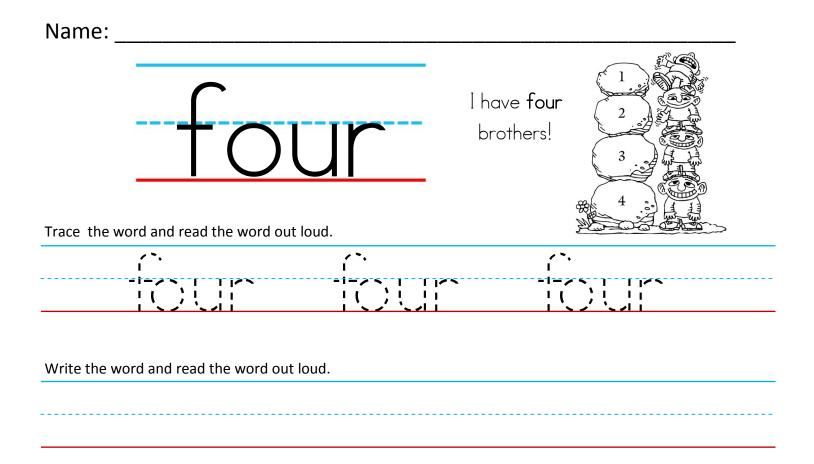
Cut out letters -> 🛛 😹


()



- - - -

- - - -






Write your sight word on the blank lines to complete the sentence:

I have ____ brothers!

Write a sentence using your new sight word and read it out loud.

Copyright © 2012 Erica Made Designs, LLC - www.confessionsofahomeschooler.com

Cut out letters ->





Write your sight word on the blank lines to complete the sentence:

I ____ up early each day.

Write a sentence using your new sight word and read it out loud.

 \gg

Copyright © 2012 Erica Made Designs, LLC - www.confessionsofahomeschooler.com

Cut out letters ->

lame:		The soup is good .
С	1000	The second se
race the word and read the v	word out loud.	
<u>`_</u> ;	<u>`</u>	<u>`</u> ,
	vord out loud.	

The soup is
Write your sight word on the blank lines to complete the sentence:
The soup is
Write a sentence using your new sight word and read it out loud.
Copyright © 2012 Erica Made Designs, LLC - www.confessionsofahomeschooler.com
Cut out letters -> 😹 🔼 🛛 🖉

Name:			 /````	
Trace the word and	h read the word o			l have a pink pig.
I		I		
	/ /\			· / /
Write the word and	read the word o	ut loud.		



Write your sight word on the blank lines to complete the sentence:



Write a sentence using your new sight word and read it out loud.

Copyright © 2012 Erica Made Designs, LLC - www.confessionsofahomeschooler.com







Name: He is having fun! Trace the word and read the word out loud.

Write the word and read the word out loud.

Cut out the letters at the bottom of the page and paste them in the right squares to complete the sentence:

is having fun!

Write your sight word on the blank lines to complete the sentence:

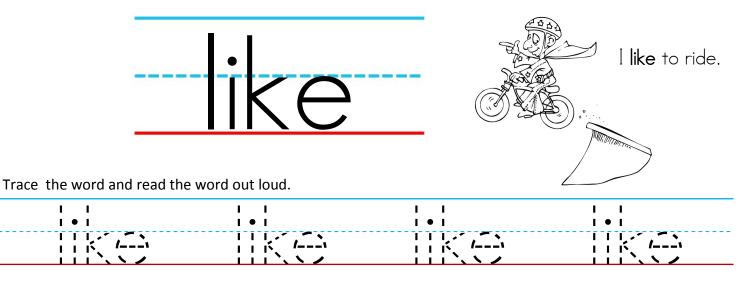
is having fun!

Write a sentence using your new sight word and read it out loud.

Copyright © 2012 Erica Made Designs, LLC - www.confessionsofahomeschooler.com



Name:
He is into this sport!
Trace the word and read the word out loud.
Write the word and read the word out loud.
Cut out the letters at the bottom of the page and paste them in the right squares to complete the sentence: He is this sport! Write your sight word on the blank lines to complete the sentence:
He is $___$ this sport!
Write a sentence using your new sight word and read it out loud.
Copyright © 2012 Erica Made Designs, LLC - www.confessionsofahomeschooler.com
Cut out letters -> 😹 🕂 🗍 🕂 🔘

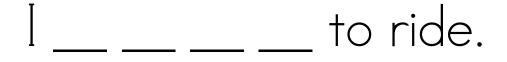


Write the word and read the word out loud.

Cut out the letters at the bottom of the page and paste them in the right squares to complete the sentence:



Write your sight word on the blank lines to complete the sentence:



Write a sentence using your new sight word and read it out loud.

Copyright © 2012 Erica Made Designs, LLC - www.confessionsofahomeschooler.com







Name:
I must get a hair cut. Trace the word and read the word out loud.
Write the word and read the word out loud.
Cut out the letters at the bottom of the page and paste them in the right squares to complete the sentence:
I get a hair cut.
Write your sight word on the blank lines to complete the sentence:
I get a hair cut.
Write a sentence using your new sight word and read it out loud.
Copyright © 2012 Erica Made Designs, LLC - www.confessionsofahomeschooler.com
Cut out letters -> 🖗 🛛 C 🛛 🗸 +

Name:				
Trace the word and read	the word out loud.	W	We have a new baby.	C D D D D D D D D D D D D D D D D D D D
Write the word and read	the word out loud.			
Cut out the letters at the	pottom of the page ar	nd paste them in the	right squares to com	plete the sentence:
We ha	ve a		baby.	
Write your sight word on	the blank lines to com	plete the sentence:		
We ha	ve a _		baby	∕.
Write a sentence using yo	ur new sight word an	d read it out loud.		
	Copyright © 2012 Erica Made	Designs, LLC - www.confessi	onsofahomeschooler.com	
Cut out letters ->		\geq		

Name:					
There is no parking here.					
nn parking here.					
Trace the word and read the word out loud.					
Write the word and read the word out loud.					
Cut out the letters at the bottom of the page and paste them in the right squares to complete the sentence:					
There is parking here.					
Write your sight word on the blank lines to complete the sentence:					
There is parking here.					
Write a sentence using your new sight word and read it out loud.					
Copyright © 2012 Erica Made Designs, LLC - www.confessionsofahomeschooler.com					
Cut out letters -> O					

Name:			
r	JOW	Can we go to the zoo now?(ZOO
Trace the word and rea	d the word out loud.		
Write the word and rea	d the word out loud.		
Cut out the letters at th	e bottom of the page and paste	e them in the right squares to	complete the sentence:

Can we go to the zoo

Write your sight word on the blank lines to complete the sentence:

Can we go to the zoo ____

Write a sentence using your new sight word and read it out loud.

Copyright © 2012 Erica Made Designs, LLC - www.confessionsofahomeschooler.com





Name:					
Trace the word and read the word out loud.					
Write the word and read the word out loud.					
Cut out the letters at the bottom of the page and paste them in the right squares to complete the sentence: The owl is the book.					
Write your sight word on the blank lines to complete the sentence:					
The owl is the book.					
Write a sentence using your new sight word and read it out loud.					

Copyright © 2012 Erica Made Designs, LLC - www.confessionsofahomeschooler.com ---------

Cut out letters -> 🛛 😹



.....

Name:
Is that our blue cow?
Trace the word and read the word out loud.
Write the word and read the word out loud.
Cut out the letters at the bottom of the page and paste them in the right squares to complete the sentence:
Is thatblue cow?
Write your sight word on the blank lines to complete the sentence:
Is that blue cow?
Write a container using your sight word and read it out loud
Write a sentence using your new sight word and read it out loud.
Copyright © 2012 Erica Made Designs, LLC - www.confessionsofahomeschooler.com
Cut out letters -> 💥 🖸 🔽 🔽

Copyright © 2012 Erica Made Designs, LLC - www.confessionsofahomeschooler.com





Name: May I **please** have a bite? Trace the word and read the word out loud. ١ Write the word and read the word out loud. Cut out the letters at the bottom of the page and paste them in the right squares to complete the sentence: May I have a bite? Write your sight word on the blank lines to complete the sentence: have a bite? May I _____ ____ ____ ____ ____ Write a sentence using your new sight word and read it out loud. Copyright © 2012 Erica Made Designs, LLC - www.confessionsofahomeschooler.com Cut out letters -> 🛛 😹 (\mathbf{I}) ഗ

Name:
Trace the word and read the word out loud.
Write the word and read the word out loud.
Cut out the letters at the bottom of the page and paste them in the right squares to complete the sentence: That is a for the bank lines to complete the sentence: Write your sight word on the blank lines to complete the sentence:
That is a rose.
Write a sentence using your new sight word and read it out loud.
Copyright © 2012 Erica Made Designs, LLC - www.confessionsofahomeschooler.com
Cut out letters -> \gg \bigcirc

Name:
He ran into the cape. He ran into the cape.
Write the word and read the word out loud.
Cut out the letters at the bottom of the page and paste them in the right squares to complete the sentence: He into the cape. Write your sight word on the blank lines to complete the sentence:
He into the cape. Write a sentence using your new sight word and read it out loud.
Copyright © 2012 Erica Made Designs, LLC - www.confessionsofahomeschooler.com
Cut out letters -> 🚿 🔽 🖸 💆

Name:						
					2)	I would like to
	•			Hern	2 2 2 2	ride a moose.
	Γ	ae))	(0))	hung a	M M
Trace the word and r	ead the word o	ıt loud.		Ð	A S S S S S S S S S S S S S S S S S S S	
	•		● I		•	
				-1 /		
Write the word and r	ead the word ou	it loud.				
Cut out the letters at	the bottom of th	ne page and pag	ste them in t	he right squa	res to con	plete the sentence:
	_				1	
I would	like	to			a r	moose.

Write your sight word on the blank lines to complete the sentence:

I would like to _____ a moose.

Write a sentence using your new sight word and read it out loud.

Copyright © 2012 Erica Made Designs, LLC - www.confessionsofahomeschooler.com

()

Name:			
-		He saw a gl	host!
	saw		
Trace the word and read the	e word out loud.	Ş	
		SOW	
Write the word and read the	e word out loud.		
He	a gh	them in the right squares to co	mplete the sentence:
Write your sight word on the			
He	a g	host.	
Write a sentence using your	new sight word and read it	t out loud.	
с	opyright © 2012 Erica Made Designs, LL	C - www.confessionsofahomeschooler.com	
	Cut out letters -> K	Q ≤	

			s the frog say ?		
SOY SOL					
ace the word and read the	e word out loud.		Jr 2		
300	SCI	SCIV	SOV		
-			-		
rite the word and read the	word out loud				

What does the frog

Write your sight word on the blank lines to complete the sentence:

What does the frog

Write a sentence using your new sight word and read it out loud.

Copyright © 2012 Erica Made Designs, LLC - www.confessionsofahomeschooler.com





Name: She thinks she can fly! She thinks she can fly!

Write the word and read the word out loud.

Cut out the letters at the bottom of the page and paste them in the right squares to complete the sentence:

. .

Write your sight word on the blank lines to complete the sentence:

thinks

can fly!

Write a sentence using your new sight word and read it out loud.

Copyright © 2012 Erica Made Designs, LLC - www.confessionsofahomeschooler.com










()

Name:				
	SC)		f) This guy is so crazy!
Trace the word and	read the word out loud.		A APES	
<u> </u>	80	SO	<u>S</u> ()	50
Write the word and	read the word out loud.			
This gu Write your sight wor	the bottom of the page and JY IS	nplete the sentence		the sentence:
Write a sentence usi	ng your new sight word an	d read it out loud.		
	Copyright © 2012 Erica Made	e Designs, LLC - www.confes	ssionsofahomeschooler.com	
Cut out le	etters -> 💥 🚺	0		

Name:	
He will skate soon. Trace the word and read the word out loud.	
$\underline{- soon soon soon}$	
Write the word and read the word out loud.	
Cut out the letters at the bottom of the page and paste them in the right squares to complete the sentence: $He \ will \ skate \ backstream b$	
Write your sight word on the blank lines to complete the sentence:	
He will skate	
Write a sentence using your new sight word and read it out loud.	
Copyright © 2012 Erica Made Designs, LLC - www.confessionsofahomeschooler.com	
Cut out letters -> 💥 🕜 🖸 🗇	

Name:
Trace the word and read the word out loud.
Write the word and read the word out loud.
Cut out the letters at the bottom of the page and paste them in the right squares to complete the sentence: is a fish family.
Write your sight word on the blank lines to complete the sentence:
$__$ $__$ is a fish family.
Write a sentence using your new sight word and read it out loud.
Copyright © 2012 Erica Made Designs, LLC - www.confessionsofahomeschooler.com
Cut out letters -> \ll + \Box () +

Name:



Write the word and read the word out loud.

Cut out the letters at the bottom of the page and paste them in the right squares to complete the sentence:

 ·······	 ,	
		1
		1
		1
		1
		1
 L	L	

goes a red balloon.

goes a red balloon.

Write your sight word on the blank lines to complete the sentence:

Write a sentence using your new sight word and read it out loud.


Copyright © 2012 Erica Made Designs, LLC - www.confessionsofahomeschooler.com

Cut out letters -> %


Image: Cut out letters -> %

Image: Cut out letters -> %

Name:



Cut out the letters at the bottom of the page and paste them in the right squares to complete the sentence:



like to camp outside.

Write your sight word on the blank lines to complete the sentence:

like to camp outside.

Write a sentence using your new sight word and read it out loud.

Copyright © 2012 Erica Made Designs, LLC - www.confessionsofahomeschooler.com







Name: This is my dog Fido. Trace the word and read the word out loud. 1 Write the word and read the word out loud. Cut out the letters at the bottom of the page and paste them in the right squares to complete the sentence: is my dog Fido.

Write your sight word on the blank lines to complete the sentence:

___ is my dog Fido.

Write a sentence using your new sight word and read it out loud.

Copyright © 2012 Erica Made Designs, LLC - www.confessionsofahomeschooler.com

ഗ

Name:			
Trace the word and read the wo		That duck is too loud!	and the second s
Write the word and read the wo	ord out loud.		
Cut out the letters at the bottom	n of the page and paste ther	n in the right squares to comp	lete the sentence:
That duck	is	loud!	
Write your sight word on the bla	ank lines to complete the se	ntence:	
That duck	(is	loud	•
Write a sentence using your new	v sight word and read it out	loud.	
Соругів	ght © 2012 Erica Made Designs, LLC - wu	w.confessionsofahomeschooler.com	
Cut out letters -> 🛛 🗮	-+	00	

Name:
Jump under the rope. UDDOCCO Trace the word and read the word out loud.
Write the word and read the word out loud.
Cut out the letters at the bottom of the page and paste them in the right squares to complete the sentence: Jupp the rope. Write your sight word on the blank lines to complete the sentence:
Jump the rope.
Write a sentence using your new sight word and read it out loud.
Copyright © 2012 Erica Made Designs, LLC - www.confessionsofahomeschooler.com
Cut out letters -> % 🔼 🖵 🗇 🗖

Name:
Do you want to play?
WONT
Trace the word and read the word out loud.
Write the word and read the word out loud.
Cut out the letters at the bottom of the page and paste them in the right squares to complete the sentence:
Do youto play?
Write your sight word on the blank lines to complete the sentence:
Do you to play?
Write a sentence using your new sight word and read it out loud.
Copyright © 2012 Erica Made Designs, LLC - www.confessionsofahomeschooler.com
Cut out letters -> 🖗 🗧 🖸 🗇 +

Name:						
Trace the word and	V V	rd out loud.)			What was that thing?
	~~~~~		-1		<u>(</u> )	
	_1					
Write the word and	read the wor	d out loud.				
Cut out the letters a	it the bottom	of the page and			-	
Wha	•			at thi	ng?	
Write your sight wo					•	0
Wha	F		†r	nat th	ning	( •
Write a sentence us	ing your new	sight word and	read it out	loud.		
	<b>0</b>					
			· · · · · · · · · · · · · · · · · · ·	vw.confessionsofahomes	2000ler.com	
Cut out	letters ->   X	2	Û	S		

### Name: Is that a drinking **well**? Trace the word and read the word out loud. L. I 11 1 1 1 1 11 1 1

Write the word and read the word out loud.

Cut out the letters at the bottom of the page and paste them in the right squares to complete the sentence:

Is that a drinking



Write	your sight word	d on the blank	lines to co	omplete the s	sentence:

Is that a drinking

Write a sentence using your new sight word and read it out loud.

Copyright © 2012 Erica Made Designs, LLC - www.confessionsofahomeschooler.com








Name:
Went to the store. Trace the word and read the word out loud.
ן   
Write the word and read the word out loud.
Cut out the letters at the bottom of the page and paste them in the right squares to complete the sentence:
Mom to the store.
Write your sight word on the blank lines to complete the sentence:
Mom to the store.
Write a sentence using your new sight word and read it out loud.
Copyright © 2012 Erica Made Designs, LLC - www.confessionsofahomeschooler.com
Cut out letters -> $\gg$ $\leq$ $\square$ $\square$ $+$

Name:
What is he doing? Trace the word out loud.
Write the word and read the word out loud.
Cut out the letters at the bottom of the page and paste them in the right squares to complete the sentence: is he doing? Write your sight word on the blank lines to complete the sentence: is he doing?
Write a sentence using your new sight word and read it out loud.
Copyright © 2012 Erica Made Designs, LLC - www.confessionsofahomeschooler.com





Name:
Trace the word and read the word out loud.
Write the word and read the word out loud.
Cut out the letters at the bottom of the page and paste them in the right squares to complete the sentence: That is a rabbit.
Write your sight word on the blank lines to complete the sentence:
That is a rabbit.
Write a sentence using your new sight word and read it out loud.
Copyright © 2012 Erica Made Designs, LLC - www.confessionsofahomeschooler.com
Cut out letters -> $\gg$ $\leq$ $-\cdot$ $\Box$ + $\square$



Write the word and read the word out loud.

Cut out the letters at the bottom of the page and paste them in the right squares to complete the sentence:

will set the table?

_ _ _ _ _ _ _ _ _ _ _ _ _ _ _

Write your sight word on the blank lines to complete the sentence:

### will set the table?

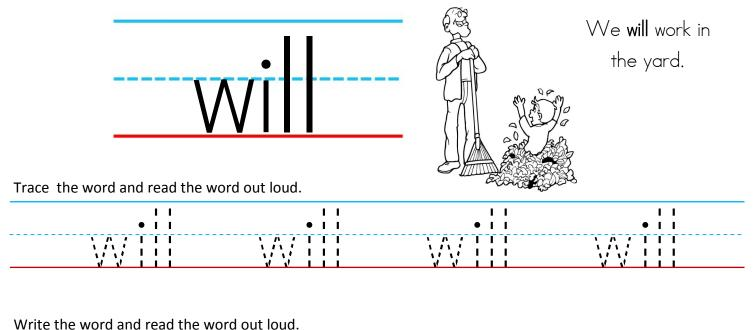
Write a sentence using your new sight word and read it out loud.

Copyright © 2012 Erica Made Designs, LLC - www.confessionsofahomeschooler.com





### Name:



Cut out the letters at the bottom of the page and paste them in the right squares to complete the sentence:

work in the yard.

Write your sight word on the blank lines to complete the sentence:


work in the yard. Ve _____

Write a sentence using your new sight word and read it out loud.

Copyright © 2012 Erica Made Designs, LLC - www.confessionsofahomeschooler.com







Cut out the letters at the bottom of the page and paste them in the right squares to complete the sentence:

I	will	qo					you.
			li	i	l	l	/

Write your sight word on the blank lines to complete the sentence:

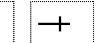
I will go ____ ____ ____

Write a sentence using your new sight word and read it out loud.

Copyright © 2012 Erica Made Designs, LLC - www.confessionsofahomeschooler.com

Cut out letters -> 🛛 😹







Name:						
VES Trace the word and read the word out loud.						
<i>i i i i</i>						
Write the word and read the word out loud.						
Cut out the letters at the bottom of the page and paste them in the right squares to complete the sentence:						
The answer is						
Write your sight word on the blank lines to complete the sentence:						
The answer is						
Write a sentence using your new sight word and read it out loud.						
Copyright © 2012 Erica Made Designs, LLC - www.confessionsofahomeschooler.com						
Cut out letters -> 😹 🕕 🕜 🗸						